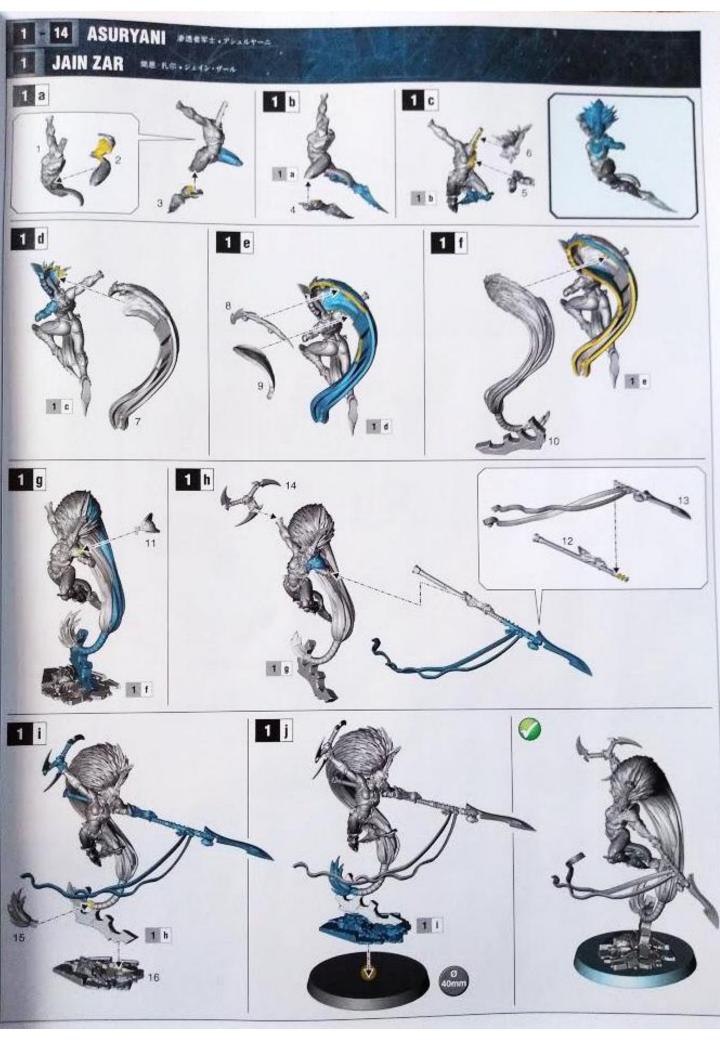
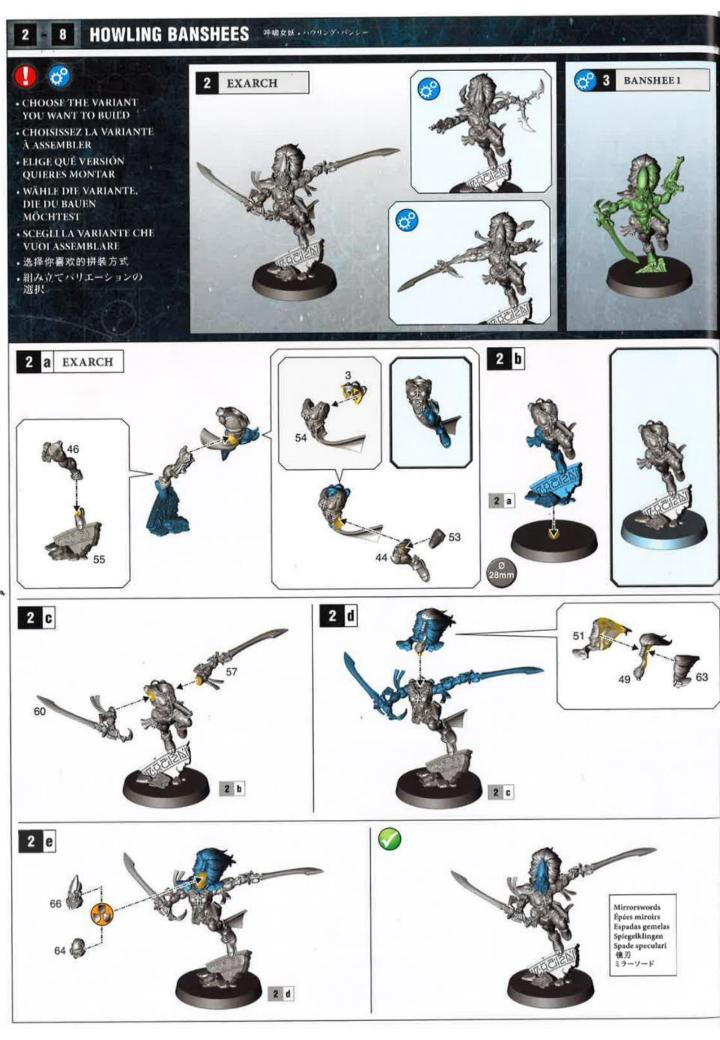



Free Downloads of Build Instructions, Assembly Booklets & How To Guides


BuildInstructions.com




























BEFORE ASSEMBLING YOUR MINIATURES, PLEASE READ THROUGH THE INSTRUCTIONS IN THI CAREFULLY. A pair of plastic cutters is required to remove the plastic components in this kit from their frame. We a scraping tool to clean up the parts. To assemble your model you will need plastic glue. Games Workshop sells Citadel Citadel Mouldline Remover and Citadel Plastic Glue, but does not recommend these products for use by children under the commendation of the commendation

AVANT D'ASSEMBLER VOS FIGURINES, VEUILLEZ LIRE ATTENTIVEMENT LES INSTRUCTIONS De pince coupante est requise pour détacher chaque élément de sa grappe. Nous vous recommandons l'utilisation d'un grappe de éléments. Pour l'assemblage, vous aurez également besoin de colle plastique. Games Workshop commercialise les l'Citadel, l'Ebarboir Citadel et la Colle Plastique Citadel, mais n'en recommande pas l'utilisation pour des enfants de maupervision d'un adulte.

adult supervision.

POR IAVOR, LEE CUIDADOSAMENTE ESTE LIBRETO DE INSTRUCCIONES ANTES DE EMPEZAR A MINIATURAS. Te harán falta unas tenazas para plástico a fin de separar las piezas de la matriz. También aconsejam para rebabas a fin de limpiar cada pieza. Para montar la miniatura necesitarás pegamento para plástico. Games Work Citadel, Herramientas para rebabas Citadel y Pegamento para plástico Citadel, pero no recomienda estos productos a la supervisión de un adulto.

VOR DEM ZUSAMMENBAU DER MINIATUREN BITTE DIE ANWEISUNGEN IN DIESER ANLEITUN DURCHLESEN. Du benötigst einen Kunststoffseitenschneider, um die Kunststoffbauteile aus dem Gussrahmen her Kunststoffkleber, um die Miniatur zusammenzubauen. Außerdem empfehlen wir, die Bauteile vorher mit einem Gussaubern. Games Workshop bietet Präzisions-Kunststoffseitenschneider von Citadel sowie Citadel-Kunststoffkleber a Kinder unter 16 Jahren diese nur unter Aufsicht eines Erwachsenen benutzen.


PRIMA DI ASSEMBLARE LE TUE MINIATURE LEGGI ATTENTAMENTE TUTTE LE ISTRUZIONI D Sono necessarie un paio di tronchesine per plastica per staccare i componenti dai loro sprue. Consigliamo di usare u per pulire i componenti. Per assemblare il modello avrai bisogno di colla per plastica. Games Workshop vende Tron Citadel, Attrezzo per ripulire Citadel e Colla per plastica Citadel, ma non consiglia questi prodotti ad un pubblico n supervisione di un adulto.


正知 本キット内のフレームからプラスチックパーツを切り離すためには、ニッパーが必要です。パーツのモールツールの使用をお勧めいたします。本キットの組み立てには、プラ用接着剤が必要です。ゲームズワークショッフラ用接着剤、シタデル・モールドラインリムーバーを販売しておりますが、16歳以下の子供が大人の監督なしになることをお勧めしません。

你需要一把模型剪将塑料部件从板件上剪下来。我们建议使用分模线刮刀来处理零件。组装时你还需要用Games Workshop 处购买到 Citadel Fine Detail Cutter 模型剪、Citadel Mouldline Remover 分模线刮刀和 Citadel Mould Citadel Mou

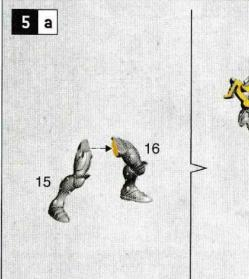


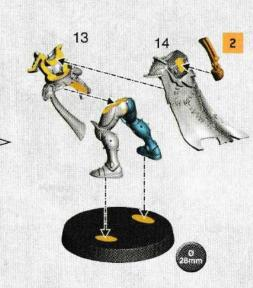
















Voidscarred Warrior Guerrier Néanti Combatiente del Vacío Sternwunden-Krieger Guerriero Sfregiato dal Vuoto ヴォイドスカー・ウォリアー 虚空创痕战士




Voidscarred Warrior Guerrier Néanti Combatiente del Vacío Sternwunden-Krieger Guerriero Sfregiato dal Vuoto ヴォイドスカー・ウォリアー 虚空创痕战士



Voidscarred Gunner Mitrailleur Néanti Tirador del Vacío Sternwunden-Schütze Artigliere Sfregiato dal Vuoto ヴォイドスカー・ガンナー 虚空创痕炮手













Voidscarred Warrior Guerrier Néanti Combatiente del Vacío Sternwunden-Krieger Guerriero Sfregiato dal Vuoto ヴォイドスカー・ウォリアー 虚空创痕战士



Voidscarred Warrior Guerrier Néanti Combatiente del Vacío Sternwunden-Krieger Guerriero Sfregiato dal Vuoto ヴォイドスカー・ウォリアー 虚空创痕战士




Voidscarred Gunner Mitrailleur Néanti Tirador del Vacío Sternwunden-Schütze Artigliere Sfregiato dal Vuoto ヴォイドスカー・ガンナー 虚空创痕炮手




















Voidscarred Warrior Guerrier Néanti Combatiente del Vacío Sternwunden-Krieger Guerriero Sfregiato dal Vuoto ヴォイドスカー・ウォリアー 虚空创痕成士







Voidscarred Warrior Guerrier Néanti Combatiente del Vacío Sternwunden-Krieger Guerriero Sfregiato dal Vuoto ヴォイドスカー・ウォリアー 虚空创痕战士



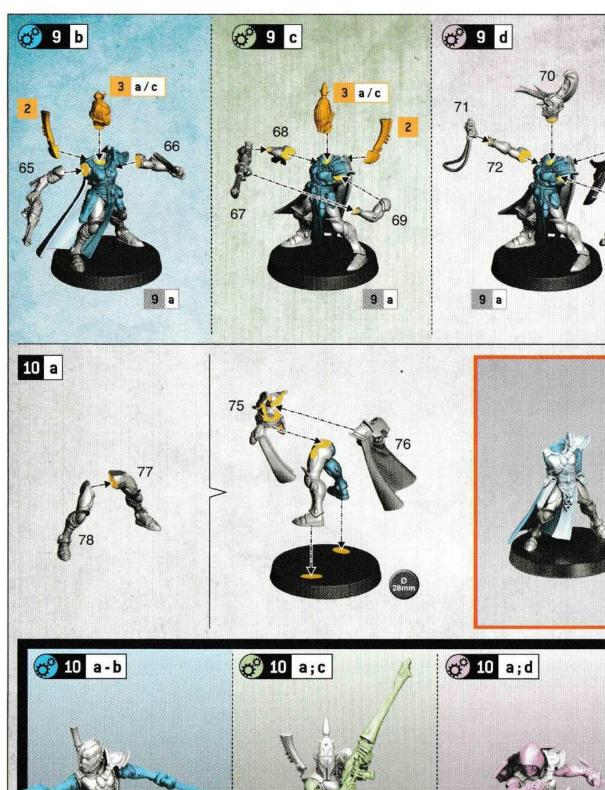


Voidscarred Starstorm Duellist
Duelliste Stellaire Néanti
Pistolero Tormentaestelar del Vacío
Sternwunden-Lichtsturmduellant
Duellista Tempesta Stellare Sfregiato dal Vuoto
ヴォイドスカー・スターストーム・
デュエリスト
虚空 创痕星暴决斗家


















Sternwunden-Krieger

Guerriero Sfregiato dal Vuoto ヴォイドスカー・ウォリアー 虚空创痕战士


Sternwunden-Schwerer-Schütze

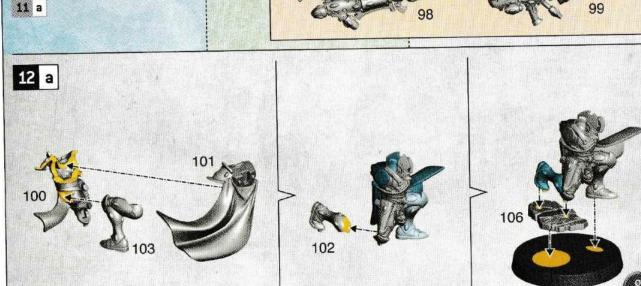
Artigliere Pesante Sfreglato dal Vuoto ヴォイドスカー・ヘヴィガンナー 虚空创痕重炮手

Combatiente del Vacío

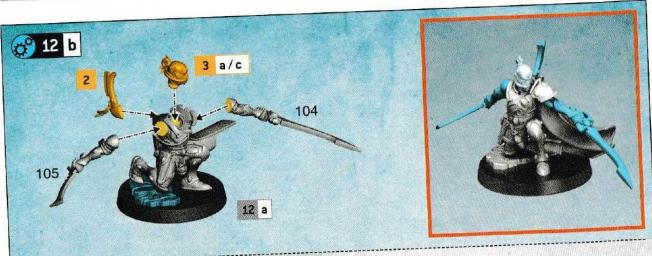
Sternwunden-Krieger

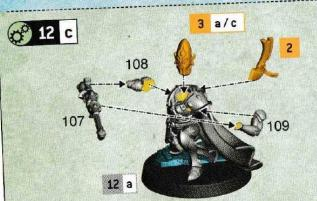
Guerriero Sfregiato dal Vuoto ヴォイドスカー・ウォリアー 虚空创痕战士



















WARHAMMER.COM

Games Workshop Limited. Willow Road, Nottingham, NG7 2WS, UK © Copyright Games Workshop Limited 2022.

